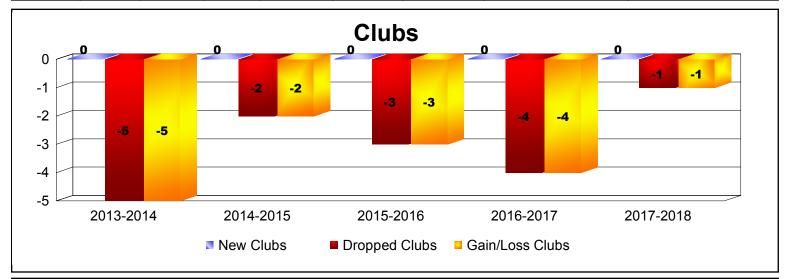
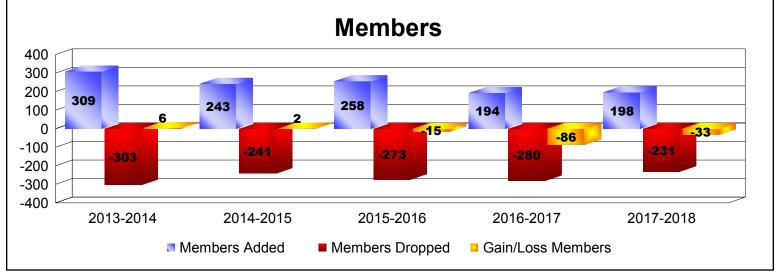
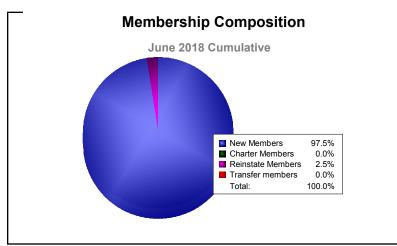
District 335 A

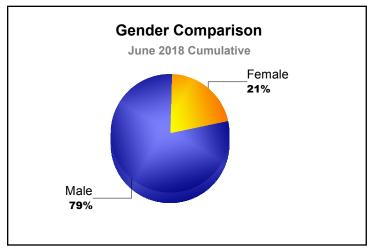
As of June 2018 Cumulative

Year	New Clubs	Dropped Clubs	Gain/ Loss Clubs	New Members	Charter Members	Reinstate Members	Transfer Members	Total Member Added	Total Members Dropped	Gain/ Loss Members
2013-2014	0	-5	-5	297	0	3	9	309	-303	6
2014-2015	0	-2	-2	236	0	3	4	243	-241	2
2015-2016	0	-3	-3	243	0	6	9	258	-273	-15
2016-2017	0	-4	-4	174	0	6	14	194	-280	-86
2017-2018	0	-1	-1	193	0	5	0	198	-231	-33
Average	0	-3	-3	229	0	5	7	240	-266	-25









MBR0065 Page 1 of 1 8/27/2018 9:23:46AM